# Anisotropic KPZ growth in 2 + 1 dimensions: fluctuations and covariance structure

Alexei Borodin, Patrik L. Ferrari<sup>†</sup> November 4, 2008

#### Abstract

In [5] we studied an interacting particle system which can be also interpreted as a stochastic growth model. This model belongs to the anisotropic KPZ class in 2+1 dimensions. In this paper we present the results that are relevant from the perspective of stochastic growth models, in particular: (a) the surface fluctuations are asymptotically Gaussian on a  $\sqrt{\ln t}$  scale and (b) the correlation structure of the surface is asymptotically given by the massless field.

# 1 Introduction

We consider growth models of an interface described, at least on a coarsegrained level, by a height function  $x \mapsto h(x,t)$ , where  $t \in \mathbb{R}$  is the time and  $x \in \mathbb{R}^d$  (or  $\mathbb{Z}^d$ ) is the position on a d-dimensional substrate. When the growth is *local*, then on a macroscopic level the speed of growth v is a function of the slope only

$$v = v(\nabla h). \tag{1}$$

The class of models we consider are *stochastic* with a *smoothing mechanism* leading to a non-random limit shape,

$$h_{\text{ma}}(\xi) := \lim_{t \to \infty} \frac{h(\xi t, t)}{t},\tag{2}$$

<sup>\*</sup>California Institute of Technology and Institute for Information Transmission Problems, Moscow, e-mail: borodin@caltech.edu

<sup>†</sup>Institute for Applied Mathematics, Bonn University, e-mail: ferrari@wiener.iam.uni-bonn.de

and in the Kardar-Parisi-Zhang (KPZ) class, related to the KPZ equation

$$\frac{\partial h}{\partial t} = \nu \Delta h + \frac{\lambda}{2} (\nabla h)^2 + \eta, \tag{3}$$

with  $\eta$  a local space-time noise. (3) is a mesoscopic equation, in which the smoothing mechanism is modeled by the  $\nu\Delta h$  term, which is physically related with the surface tension.  $\eta$  is the stochastic part, while the non-linear term  $\frac{\lambda}{2}(\nabla h)^2$  is coming from Taylor series of  $v(\nabla h)$  around  $\nabla h = 0$ . Indeed, (3) assumes that one sets the system of coordinates such that  $\nabla h$  is small. It is then possible to make the choice so that the 0th and 1st Taylor coefficients vanish. In [26] it was argued that for the long time behavior, higher order terms become irrelevant.

Before describing the two-dimensional case, let us spend one paragraph on the d=1 situation. By non-rigorous arguments, the scaling exponent in d=1 were correctly derived to be 1/3 for the fluctuations and 2/3 for the spatial correlations, see [3,4,20]. This means that the height function h rescaled as

$$h_t^{\text{resc}}(u) := \frac{h(\xi t + ut^{2/3}, t) - th_{\text{ma}}\left((\xi t + ut^{2/3})/t\right)}{t^{1/3}},\tag{4}$$

in the long time limit will converge to a well-defined stochastic process. The analysis of simplified models in the KPZ class gives the following results for noise-free initial conditions (results expected to hold for the whole class by universality). If  $h_{\rm ma}$  is straight (i.e. second derivative is zero) around  $\xi$ , then the limit process is the Airy<sub>1</sub> process [7,8], if  $h_{\rm ma}$  is curved, the process is the Airy<sub>2</sub> process [23, 24, 36, 38]. Further results as the transition between these processes [10] or correlations at different times [6,9,22] with also some unexpected results [15] are also available. See [12, 16, 17, 34] for reviews and [1,2,18,25,32,35,37] for related works.

The main reason of this paper is to present results on the anisotropic class in d=2. Going back to the KPZ equation, one realizes that in two dimensions one should write

$$\frac{\partial h}{\partial t} = \nu \Delta h + Q(\nabla h) + \eta, \tag{5}$$

where Q is a quadratic form. It turns out that there are two classes, depending on the signature of the quadratic form Q.

(a) Isotropic KPZ: sign(Q) = (+,+) or (-,-), i.e., the Hessian of  $v = v(\nabla h)$  has two eigenvalues of the same sign. In this case, the fluctuations grow as  $t^{\beta}$  for some  $\beta > 0$ , but renormalization arguments used in the d = 1




Figure 1: A configuration of the model analyzed with N=100 particles at time t=25. In [14] there is a Java animation of the model.

case fail to give an answer. Numerical studies on discrete models belonging to the KPZ class [19,40] as well as numerical solution of the equation itself [31], indicate that  $\beta = 0.240 \pm 0.001$  (ruling out the value 1/4). For this case, essentially no analytic results are available.

(b) Anisotropic KPZ (=AKPZ):  $\operatorname{sign}(Q) = (+, -)$ . In this situation, the behavior is quite different and the fluctuations increase much slower, only as  $\sqrt{\ln t}$ . The first time the AKPZ was considered was by Wolf in [41], who was interested in growth on vicinal surfaces. They are surfaces with a small tilt with respect to a high-symmetry plane of the crystalline structure of the solid, and they are intrinsically asymmetric. By detailed one-loop computations, Wolf deduced that the non-linearity should be irrelevant for the roughness, which should grow in time as  $\ln(t)$ , i.e.,

$$\operatorname{Var}(h(\xi t, t)) \sim \ln(t), \quad \text{as } t \to \infty,$$
 (6)

exactly as in the  $\lambda=0$  case (Edwards-Wilkinson model [13]). On the numerical side, this drastic difference have been tested positively soon after [21] on the model used by Wolf directly, but also on a deposition model [30]. On the analytic side, Prähofer and Spohn [33] considered a microscopic model in the AKPZ class and reproduced Wolf's prediction, namely (6). Moreover, they computed the local correlations obtaining

$$\lim_{t \to \infty} \operatorname{Var}(h(x, t) - h(x', t)) \sim \ln|x - x'|, \tag{7}$$

for large  $|x - x'| \to \infty$ , but not growing with t.

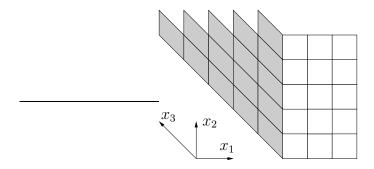


Figure 2: Initial condition. The corner of the crystal is at position (0,0,0).

In our recent work [5] we consider a growth model in the AKPZ class, for which we determine the detailed correlation structure on a macroscopic scale. Below we explain the model and present the results relevant under the perspective of growth models (see Figure 1 for an illustration of the surface we analyzed).

# 2 The model

We consider a simplified model of anisotropic evaporation of a crystal. As initial condition we have a perfect corner on the positive octant, see Figure 2. The dynamics is as follows. The evaporation occurs by detaching of columns along the  $x_2$ -direction. Each cube at  $(x_1, x_2, x_3)$  such that both its  $x_3$ -facet and  $x_1$ -facet are visible, evaporates with rate one, and by doing so it takes away also all the cubes in the  $x_2$ -column above it:  $\{(x_1, x_2', x_3) \text{ s.t. } x_2' > x_2\}$ . This dynamics is intrinsically asymmetric, since the  $x_2$  and  $x_3$  directions play different roles.

There are several possible choices of coordinate which can be used to describe the interface as in Figure 1. The one we have chosen in [5] is the following. Consider the two-dimensional projection as in Figure 1, whose points can be described by  $(x_1 - y, y = x_3 + x_2)$ . For convenience, we take  $x = x_1$  as the first coordinate and y as the second one, while the height function will be given by  $x_3$ :

$$(x, y, h_t(x, y)) = (x_1, x_2 + x_3, x_3).$$
(8)

The surface grows with a non-zero speed. Thus we rescale our coordinates as  $x_1 = \xi t$ ,  $x_2 = \zeta t$ ,  $x_3 = h_t(\xi t, \zeta t)$  so that  $x = \xi t$ ,  $y = \zeta t - h_t(\xi t, \zeta t)$ . Moreover,

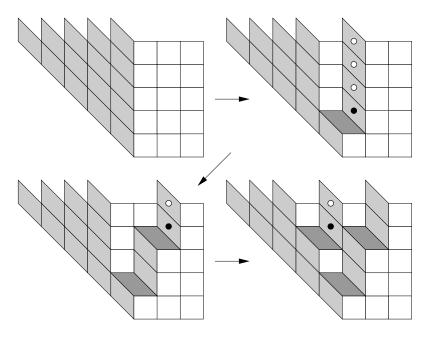


Figure 3: An example of the first three moves. The moved cubes are the ones with the black circles, and also the ones with white circles which are moved because they are in a column above the black ones.

in the long time limit, our surface has a deterministic limit shape

$$\boldsymbol{h}(\xi,\zeta) := \lim_{t \to \infty} \frac{h_t(\xi t, \zeta t)}{t}.$$
 (9)

The limit shape consists of facets joined by a curved region in the coordinate range

$$(1 - \sqrt{\zeta})^2 < \xi < (1 + \sqrt{\zeta})^2.$$
 (10)

Explicitly, for  $(\xi, \zeta)$  in the curved region,

$$\boldsymbol{h}(\xi,\zeta) = \frac{1}{\pi} \int_{\xi}^{(1+\sqrt{\zeta})^2} \arccos\left(\frac{1+\zeta-\xi'}{2\sqrt{\zeta}}\right) d\xi'. \tag{11}$$

In the curved region, in the long time limit, one locally sees a flat interface characterized by the two slopes

$$h_{\xi} := \frac{\partial h}{\partial \xi}, \quad h_{\zeta} := \frac{\partial h}{\partial \zeta}.$$
 (12)

The two slopes determine uniquely a stationary measure, and since our *growth* is short range, the speed of growth v will be a function of  $h_{\xi}$  and  $h_{\zeta}$  only.

Indeed, we get

$$v = v(\mathbf{h}_{\xi}, \mathbf{h}_{\zeta}) = -\frac{1}{\pi} \frac{\sin(\pi \mathbf{h}_{\xi}) \sin(\pi \mathbf{h}_{\zeta})}{\sin(\pi (\mathbf{h}_{\xi} + \mathbf{h}_{\zeta}))}.$$
 (13)

From this expression, we can compute the determinant of the Hessian of v with the result

$$\begin{vmatrix} \partial_{\boldsymbol{h}_{\xi}} \partial_{\boldsymbol{h}_{\xi}} v & \partial_{\boldsymbol{h}_{\xi}} \partial_{\boldsymbol{h}_{\zeta}} v \\ \partial_{\boldsymbol{h}_{\zeta}} \partial_{\boldsymbol{h}_{\xi}} v & \partial_{\boldsymbol{h}_{\zeta}} \partial_{\boldsymbol{h}_{\zeta}} v \end{vmatrix} = -4\pi^{2} \frac{\sin(\pi \boldsymbol{h}_{\xi})^{2} \sin(\pi \boldsymbol{h}_{\zeta})^{2}}{\sin(\pi (\boldsymbol{h}_{\xi} + \boldsymbol{h}_{\zeta}))^{4}} < 0$$
(14)

for  $h_{\xi}, h_{\zeta}, h_{\xi} + h_{\zeta} \in (0, 1)$  (which is equivalent to being in the curved region). Thus, our stochastic growth model has a smoothing mechanism determining deterministic limit shape, the growth rule is local, and the Hessian has eigenvalues of opposite signs. Therefore, our model belongs to the anisotropic KPZ class (AKPZ) in 2+1 dimensions.

## 3 Results

### Logarithmic fluctuations

The first result concerns Wolf's prediction of the logarithmic growth of the fluctuations. In Theorem 1.2 of [5] we prove the following result.

**Theorem 1.** Consider any macroscopic point in the curved region, i.e.,  $(x,y) = (\xi t, \zeta t)$  with  $(\xi, \zeta)$  satisfying (10). Then, the random variable

$$\widetilde{h}_t(\xi,\zeta) := \frac{h_t(x,y) - \mathbb{E}(h_t(x,y))}{\sqrt{\ln t}}$$
(15)

converges in the  $t \to \infty$  limit to a normal random variable with mean zero and variance  $1/(2\pi^2)$ .

## Complex structure and local measure

To present the other results, we need to define the following mapping. For any  $(\xi, \zeta)$  satisfying (10), define the map  $\Omega$  to the upper (complex) half-plane  $\mathbb{H} := \{z \in \mathbb{C} \text{ s.t. } \operatorname{Im}(z) > 0\}$  as follows:

$$|\Omega| = \sqrt{\zeta}, \quad |1 - \Omega| = \sqrt{\xi}. \tag{16}$$

Geometrically, the point  $\Omega$  is the intersection in  $\mathbb{H}$  of the circles  $B(0, \sqrt{\zeta})$  and  $B(1, \sqrt{\xi})$  (see Figure 4). Also, denote the angles of the triangle with

The notation B(x,r) denotes the circle centered at x of radius r.

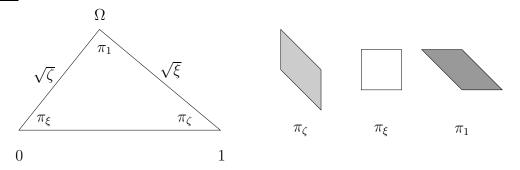


Figure 4: Map  $\Omega$  and types of facets with associated angles.

vertices  $0, 1, \Omega$  by

$$\pi_{\zeta} = -\arg(1-\Omega), \quad \pi_{\xi} = \arg(\Omega), \quad \pi_{1} = \pi - \pi_{\zeta} - \pi_{\xi}.$$
(17)

Now we discuss the local measure in the curved part of the surface. If one focuses around macroscopic point  $(\xi,\zeta)$ , asymptotically one sees a translation invariant measure parameterized by the gradient of the surface. The surface can be also viewed as a random tiling of the plane by three types of lozenges indicated in Figure 4. Then, the measure one sees locally is the unique translation invariant Gibbs measure on lozenge tilings with prescribed proportions of lozenges  $(\pi_{\zeta}/\pi, \pi_{\xi}/\pi, \pi_{1}/\pi)$  (see [11, 27, 29] and references therein for discussions of these Gibbs measures). From the tiling point of view, it is easy to understand the connection between the angles  $\pi_{\xi}$ ,  $\pi_{\zeta}$  and the asymptotic slopes  $h_{\xi}$ ,  $h_{\zeta}$ :

$$\mathbf{h}_{\xi} = -\pi_{\zeta}/\pi, \quad \mathbf{h}_{\zeta} = 1 - \pi_{\xi}/\pi.$$
 (18)

Indeed, along the  $\xi$ -direction, the height changes whenever there are lozenges associated to  $\pi_{\zeta}$ , while along the  $\zeta$  direction it changes whenever there are lozenges not associated with  $\pi_{\xi}$  (varying  $\zeta$  with fixed  $\xi$  corresponds to moving along the (1,-1) direction in our figures). Finally, the growth velocity takes a very simple form in terms of  $\Omega$ :

$$v = \operatorname{Im}(\Omega)/\pi. \tag{19}$$

Interestingly enough, although we study a stochastic growth model (out of equilibrium), the limit shape is related to a variational problem appearing for uniformly distributed lozenge tilings of a given domain. The map  $\Omega$  satisfies the complex Burgers equation

$$(1 - \Omega)\frac{\partial\Omega}{\partial\xi} = \Omega\frac{\partial\Omega}{\partial\zeta},\tag{20}$$

which has been identified as the Euler-Lagrange equation for the surface free energy for fixed domains, see [28] and references therein. The limit shape gives a solution of (20) and it is encoded in the equation

$$\xi\Omega + \zeta(1 - \Omega) = \Omega(1 - \Omega), \quad \Omega \in \mathbb{H}, \, \xi, \zeta \ge 0.$$
 (21)

Indeed, for any  $\Omega \in \mathbb{H}$ , there is a unique couple  $(\xi, \zeta) \in \mathbb{R}^2_+$  satisfying (21), and then the limit shape  $h(\xi, \zeta)$  can be simply expressed as the integral of the slope as in (11).

## Macroscopic correlations

Finally, let us discuss the covariance structure of different macroscopic points in the curved part of the surface. At first sight, in view of (15) one might think that we have to compute  $\mathbb{E}(\prod_{i=1}^m \widetilde{h}_t(\xi_i, \zeta_i))$  for distinct  $(\xi_i, \zeta_i)$  satisfying (10). However, this turns out to converge to zero in the  $t \to \infty$  limit.

Our result is that, after mapping by  $\Omega$ , the height function converges to the massless field on  $\mathbb{H}$ , which we denote GFF. The value of GFF at a point cannot be defined. However, one can think of expectations of products of values of GFF at different points as being finite and equal to

$$\mathbb{E}[GFF(z_1)\cdots GFF(z_m)] = \begin{cases} 0 & \text{if } m \text{ is odd,} \\ \sum_{\text{pairings } \sigma} \mathcal{G}(z_{\sigma(1)}, z_{\sigma(2)}) \cdots \mathcal{G}(z_{\sigma(m-1)}, z_{\sigma(m)}) & \text{if } m \text{ is even,} \end{cases}$$
(22)

where

$$\mathbb{E}[GFF(z)GFF(w)] = \mathcal{G}(z, w) := -\frac{1}{2\pi} \ln \left| \frac{z - w}{z - \bar{w}} \right|, \tag{23}$$

is the Green function of the Laplace operator on  $\mathbb{H}$  with Dirichlet boundary conditions. In (22) one recognizes Wick formula for Gaussian processes. For further details on the massless field (also called Gaussian Free Field), see e.g. [39].

Our result on the correlations on a macroscopic scale is as follows (Theorem 1.3 in [5]).

**Theorem 2.** For any m = 1, 2, ..., consider any m distinct pairs  $\{(\xi_i, \zeta_i), i = 1, ..., m\}$  which satisfy (10). Denote

$$H_t(\xi,\zeta) := \sqrt{\pi} \left[ h_t(\xi t, \zeta t) - \mathbb{E}(h_t(\xi t, \zeta t)) \right] \tag{24}$$

and  $\Omega_i := \Omega(\xi_i, \zeta_i)$ . Then,

$$\lim_{t \to \infty} \mathbb{E}(H_t(\xi_1, \zeta_1) \cdots H_t(\xi_m, \zeta_m)) = \mathbb{E}[GFF(\Omega_1) \cdots GFF(\Omega_m)]$$
 (25)

At first sight it might look strange that in Theorem 1 we have  $\sqrt{\ln t}$  scaling, while in Theorem 2 it is not present. If we consider  $H_t$  as random variable, Theorem 1 tells us that, in the  $t \to \infty$  limit,  $H_t$  does not converge to a well-defined random variable (the  $\sqrt{\ln t}$  normalization is missing). On the other hand, Theorem 2 tells us that the macroscopic correlations of  $H_t$  are non-trivial. The reason is that asymptotically the interface  $H_t$  will take values in the space of distributions, not ordinary functions.

Our Theorem 1.3 in [5] is actually more general. Indeed, we obtain the limiting correlations also for the height function at different times, provided that the space-time events at which we consider the height function satisfy a "space-like condition". When we consider heights at different times, we cannot use t anymore as a large parameter. We use L instead, set  $t = \tau L$ , and denote by  $(\nu L, \eta L, \tau L)$  a space-time point  $(\nu = \tau \xi, \eta = \tau \zeta)$ . Then, the condition (10) that a point is in the curved region becomes

$$(\sqrt{\tau} - \sqrt{\eta})^2 < \nu < (\sqrt{\tau} + \sqrt{\eta})^2. \tag{26}$$

Then, the mapping  $\Omega$  is now from a triple  $(\nu, \eta, \tau)$  to  $\mathbb{H}$  given by the condition

$$|\Omega| = \sqrt{\eta/\tau}, \quad |1 - \Omega| = \sqrt{\nu/\tau}.$$
 (27)

Then the full result of our Theorem 1.3 in [5] is the following.

**Theorem 3.** For any m = 1, 2, ..., consider any m distinct triples  $\{(\nu_i, \eta_i, \tau_i), i = 1, ..., m\}$ , which satisfy (26) and the space-like condition

$$\tau_1 \le \tau_2 \le \ldots \le \tau_m, \quad \eta_1 \ge \eta_2 \ge \ldots \ge \eta_m.$$
(28)

Denote

$$H_L(\nu, \eta, \tau) := \sqrt{\pi} \left[ h_{\tau L}(\nu L, \eta L) - \mathbb{E}(h_{\tau L}(\nu L, \eta L)) \right] \tag{29}$$

and  $\Omega_i := \Omega(\nu_i, \eta_i, \tau_i)$ . Then,

$$\lim_{L\to\infty} \mathbb{E}(H_L(\nu_1, \eta_1, \tau_1) \cdots H_L(\nu_m, \eta_m, \tau_m)) = \mathbb{E}[GFF(\Omega_1) \cdots GFF(\Omega_m)].$$
 (30)

There is an interesting fact to notice. Consider for simplicity the following two pairs of space-time points

$$\{(\nu_1, \eta_1, 1), (\nu_2, \eta_2, 1) \text{ with } \eta_2 < \eta_1\}$$
 (31)

and

$$\{(\nu_1, \eta_1, 1), (\nu', \eta', \tau) \text{ s.t. } \Omega(\nu_2, \eta_2, 1) = \Omega(\nu', \eta', \tau), \tau > 1\}.$$
 (32)

Then, Theorem 3 tell us that the correlations of  $H_L$  at these two pairs are asymptotically the same. Also, remark that space-time points have the same

image by  $\Omega$  on  $\mathbb{H}$  if and only if they have the same macroscopic slopes defined in (12), see (18).

This a priori unexpected phenomenon, can be explained as follows. Along the space-time curves with constant  $\Omega$ , the height decorrelates on a much slower time scale than L. The same fact has been already observed in KPZ growth on a d=1 substrate [15] (there the correct scale is L instead of  $L^{2/3}$  for spatial correlations).

As a consequence of this interpretation, we conjecture that Theorem 3 holds without the space-like condition (28), provided that  $\Omega_1, \ldots, \Omega_m$  remain pairwise distinct.

# References

- [1] M. Balázs and J. Komjáthy, Order of current variance and diffusivity in the rate one totally asymmetric zero range process, J. Stat. Phys. **133** (2008), 59–78.
- [2] M. Balázs and T. Seppäläinen, Order of current variance and diffusivity in the asymmetric simple exclusion process, arXiv:math.PR/0608400 (2006).
- [3] A.L. Barabási and H.E. Stanley, Fractal concepts in surface growth, Cambridge University Press, Cambridge, 1995.
- [4] H. van Beijeren, R. Kutner, and H. Spohn, Excess noise for driven diffusive systems, Phys. Rev. Lett. **54** (1985), 2026–2029.
- [5] A. Borodin and P.L. Ferrari, Anisotropic growth of random surfaces in 2+1 dimensions, arXiv:0804.3035 (2008).
- [6] A. Borodin and P.L. Ferrari, Large time asymptotics of growth models on space-like paths I: PushASEP, Electron. J. Probab. 13 (2008), 1380– 1418.
- [7] A. Borodin, P.L. Ferrari, and M. Prähofer, Fluctuations in the discrete TASEP with periodic initial configurations and the Airy<sub>1</sub> process, Int. Math. Res. Papers **2007** (2007), rpm002.
- [8] A. Borodin, P.L. Ferrari, M. Prähofer, and T. Sasamoto, Fluctuation properties of the TASEP with periodic initial configuration, J. Stat. Phys. 129 (2007), 1055–1080.

- [9] A. Borodin, P.L. Ferrari, and T. Sasamoto, Large time asymptotics of growth models on space-like paths II: PNG and parallel TASEP, Comm. Math. Phys. 283 (2008), 417–449.
- [10] A. Borodin, P.L. Ferrari, and T. Sasamoto, Transition between Airy<sub>1</sub> and Airy<sub>2</sub> processes and TASEP fluctuations, Comm. Pure Appl. Math. 61 (2008), 1603–1629.
- [11] A. Borodin and S. Shlosman, Gibbs ensembles of nonintersecting paths, arXiv:0804.0564 (2008).
- [12] P. Deift, Universality for mathematical and physical systems, arXiv:math-ph/0603038 (2006).
- [13] S.F. Edwards and D.R. Wilkinson, *The surface statistics of a granular aggregate*, Proc. R. Soc. A **381** (1982), 17–31.
- [14] P.L. Ferrari, Java animation of a growth model in the anisotropic KPZ class in 2+1 dimensions, http://www-wt.iam.uni-bonn.de/~ferrari/animations/AnisotropicKPZ.html.
- [15] P.L. Ferrari, Slow decorrelations in KPZ growth, J. Stat. Mech. (2008), P07022.
- [16] P.L. Ferrari, The universal Airy<sub>1</sub> and Airy<sub>2</sub> processes in the Totally Asymmetric Simple Exclusion Process, Integrable Systems and Random Matrices: In Honor of Percy Deift (Jinho Baik, Thomas Kriecherbauer, Luen-Chau Li, Kenneth D. T-R McLaughlin, and Carlos Tomei, eds.), Contemporary Math., Amer. Math. Soc., 2008, pp. 321–332.
- [17] P.L. Ferrari and M. Prähofer, One-dimensional stochastic growth and Gaussian ensembles of random matrices, Markov Processes Relat. Fields 12 (2006), 203–234.
- [18] P.L. Ferrari and H. Spohn, Scaling limit for the space-time covariance of the stationary totally asymmetric simple exclusion process, Comm. Math. Phys. **265** (2006), 1–44.
- [19] B.M. Forrest and L.-H. Tang, Surface roughening in a hypercube-stacking model, Phys. Rev. Lett. 64 (1990), 1405–1409.
- [20] D. Forster, D.R. Nelson, and M.J. Stephen, Large-distance and long-time properties of a randomly stirred fluid, Phys. Rev. A 16 (1977), 732–749.

- [21] T. Halpin-Healy and A. Assdah, On the kinetic roughening of vicinal surfaces, Phys. Rev. A **46** (1992), 3527–3530.
- [22] T. Imamura and T. Sasamoto, Dynamical properties of a tagged particle in the totally asymmetric simple exclusion process with the step-type initial condition, J. Stat. Phys. 128 (2007), 799–846.
- [23] K. Johansson, Shape fluctuations and random matrices, Comm. Math. Phys. **209** (2000), 437–476.
- [24] K. Johansson, Discrete polynuclear growth and determinantal processes, Comm. Math. Phys. **242** (2003), 277–329.
- [25] K. Johansson, The arctic circle boundary and the Airy process, Ann. Probab. **33** (2005), 1–30.
- [26] K. Kardar, G. Parisi, and Y.Z. Zhang, Dynamic scaling of growing interfaces, Phys. Rev. Lett. 56 (1986), 889–892.
- [27] R. Kenyon, Lectures on dimers, available via http://www.math.brown.edu/~rkenyon/papers/dimerlecturenotes.pdf.
- [28] R. Kenyon and A. Okounkov, *Limit shapes and the complex Burgers equation*, Acta Math. **199** (2007), 263–302.
- [29] R. Kenyon, A. Okounkov, and S. Sheffield, *Dimers and amoebae*, Ann. of Math. **163**, 1019–1056.
- [30] H.-J. Kim, I. Kim, and J.M. Kim, Hybridized discrete model for the anisotropic Kardar-Parisi-Zhang equation, Phys. Rev. E **58** (1998), 1144–1147.
- [31] K. Moser, J. Kertész, and D.E. Wolf, Numerical solution of the Kardar-Parisi-Zhang equation in one, two and three dimensions, Physica A 178 (1991), 215–226.
- [32] T. Nagao and T. Sasamoto, Asymmetric simple exclusion process and modified random matrix ensembles, Nucl. Phys. B **699** (2004), 487–502.
- [33] M. Prähofer and H. Spohn, An Exactly Solved Model of Three Dimensional Surface Growth in the Anisotropic KPZ Regime, J. Stat. Phys. 88 (1997), 999–1012.
- [34] M. Prähofer and H. Spohn, Statistical self-similarity of one-dimensional growth processes, Physica A 279 (2000), 342–352.

- [35] M. Prähofer and H. Spohn, Current fluctuations for the totally asymmetric simple exclusion process, In and out of equilibrium (V. Sidoravicius, ed.), Progress in Probability, Birkhäuser, 2002.
- [36] M. Prähofer and H. Spohn, Exact scaling function for one-dimensional stationary KPZ growth, J. Stat. Phys. 115 (2004), 255–279.
- [37] J. Quastel and B. Valkó,  $t^{1/3}$  Superdiffusivity of Finite-Range Asymmetric Exclusion Processes on  $\mathbb{Z}$ , Comm. Math. Phys. **273** (2007), 379–394.
- [38] T. Sasamoto, Spatial correlations of the 1D KPZ surface on a flat substrate, J. Phys. A **38** (2005), L549–L556.
- [39] S. Sheffield, Gaussian Free Field for mathematicians, Probab. Theory Relat. Fields 139 (2007), 521–541.
- [40] L.-H. Tang, B.M. Forrest, and D.E. Wolf, *Kinetic surface roughening*. *II. Hypercube stacking models*, Phys. Rev. A **45** (1992), 7162–7169.
- [41] D.E. Wolf, Kinetic roughening of vicinal surfaces, Phys. Rev. Lett. 67 (1991), 1783–1786.